COMPASS

November 2021

Northvale Market Insights

# Northvale

NOVEMBER 2021

UNDER CONTRACT

7 Total Properties \$570K Average Price

\$619K Median Price

0% Change From Nov 2020 12% Increase From Nov 2020

15% Increase From Nov 2020 0%

Properties

5

Total

UNITS SOLD

Change From Nov 2020 -14% 14% Decrease From Increase

\$637K

Average Price

Nov 2020

Increase From Nov 2020

\$570K

Median

Price

## **Property Statistics**

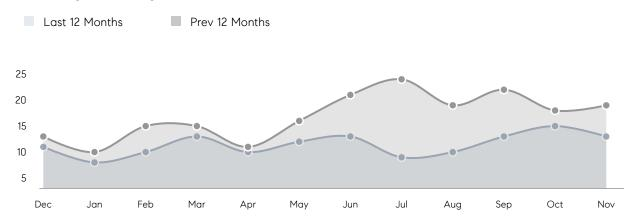
. 0%	
6	
6	
38%	
	6
6	
6	
-	
К К К	

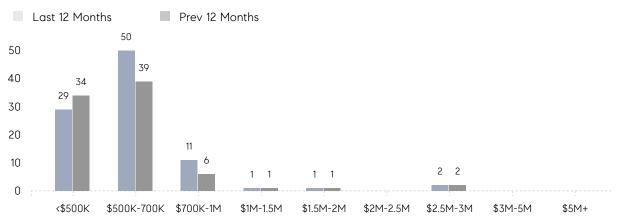
Compass New Jersey Monthly Market Insights

# Northvale

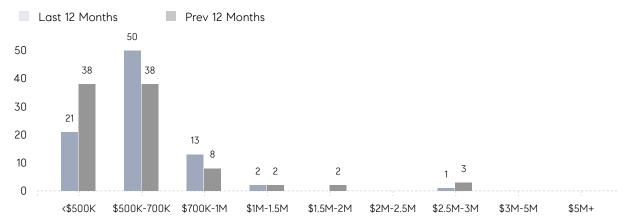
#### NOVEMBER 2021

#### Monthly Inventory





### Contracts By Price Range



### Listings By Price Range

COMPASS

 $\sim$   $\sim$   $\sim$   $\sim$   $\sim$ / / / / / / / //// | | | | | / ------

Compass makes no representations or warranties, express or implied, with respect to future market conditions or prices of residential product at the time the subject property or any competitive property is complete and ready for occupancy or with respect to any report, study, finding, recommendation or other information provided by Compass herein. Moreover, no warranty, express or implied, is made or should be assumed regarding the accuracy, adequacy, completeness, legality, reliability, merchantability or fitness for a particular purpose of any information, in part or whole, contained herein. All material is presented with the understanding that Compass shall not be deemed to provide legal, accounting or other professional services. This is not intended to solicit the purchase or sale of any property. Any and all such warranties are hereby expressly disclaimed. Equal Housing Opportunity.

© Compass. All Rights Reserved. This information may not be copied, used or distributed without Compass' consent.